

HV SYSTEMS



Prysmian HV Systems Product Range 66kV & 132 kV



Thorne & Derrick +44 (0) 191 410 4292 www.powerandcables.com

> ENERGY NETWORK SOLUTIONS



The History of Cables



Prysmian Cables & Systmes Ltd is part of the worldwide Prysmian group, which was originally founded in 1872 under the Pirelli name. Prysmian has been operating in the UK since 1923 and today is one of the world's leading suppliers of energy & telecommunication solutions.

	Cable Construction		
	Conductor	>	Strand
	Conductor Screen	>	Extrud
	Insulation	>	Crossli
2	Insulation Screen	>	Extrud
	Metallic Sheath	>	Seaml
	Outer Sheath	>	Polyet coating

Today

The Prysmian Group is a leading player in the industry of high technology cables and systems for energy and telecommunication. It has more than 50 production plants in 21 countries and a worldwide network of sales and support offices.

Prysmian Cables & Systems Ltd is located in Bishopstoke in the south of England. We produce energy cables ranging from low voltage (1kV) to high voltage (132kV) along with a range of compatible accessories, as well as fibre optic and telecommunication cables.



	AT C C C C C C C C C C C C C C C C C C C
A A A A A A A A A A A A A A A A A A A	
N. Har	
Contraction of the second s	
	85-11-128

Prysmian Plant - Wrexham

High Voltage

Prysmian has been at the forefront of high voltage cable technology since the early 1920's. We have experience in supplying and installing all types of high voltage cables systems throughout the world. We can support high voltage projects from systems design, through material supply to installation, commissioning and testing. Our extended after sales support is second to none, with 24/7 emergency maintenance, condition based assessments, on site fault location diagnostics, materials qualification, accessories development and approval through our HV laboratory.

Fault Current					Cond	uctor Size	(sqmm)				
	185	240	300	400	500	630	800	1000	1200	1600	2000
Standard Pb Sheath	8kA/1	8.5kA/1	9kA/1	9.5kA/1	10kA/1	10.5kA/1	11.5kA/1	12kA/1	12.5kA/1	13kA/1	14kA/1
21.5 kA/1 sec	\checkmark										

✓ means designs available

All designs generaly in accordance with IEC60840 - other designs possible Designs with either Aluminium Foil Laminate or Welded Aluminium metallic sheath available on request Designs up to 40kA/3 seconds possible Datasheets available on request

Prysmian Group

66kV Copper Conductor XLPE Insulated Cables

ded (\leq 1000sqmm) or Milliken (> 1000sqmm)					
ided crosslinked semicon					
slinked polyethylene (XLPE)					
ded crosslinked semicon					
nless lead alloy					
ethylene (Fire Performance Alternative) Graphite outer ng					

66kV Aluminium Conductor XLPE Insulated Cables

Cable	Construction


Conductor	>	Solid, Stranded or Miliken aluminium conductors					
Conductor Screen	>	Extruded crosslinked semicon					
Insulation	>	Crosslinked polyethylene (XLPE)					
Insulation Screen	>	Extruded crosslinked semicon					
Metallic Sheath	>	Seamless lead alloy					
Outer Sheath	>	Polyethylene (Fire Performance Alternative) Graphite outer coating					

Fault Current			Current Conductor Size							
	240	300	400	500	630	800	1000	1200	1600	2000
Standard Pb Sheath	8.5kA/1	9kA/1	9.5kA/1	10kA/1	10.5kA/1	11.5kA/1	12kA/1	12.5kA/1	13kA/1	14kA/1
21.5 kA/1 sec	\checkmark	\checkmark	\checkmark	\checkmark	\checkmark	\checkmark	\checkmark	\checkmark	\checkmark	\checkmark

means designs available
All designs generaly in accordance with IEC60840 - other designs possible
Designs with either Aluminium Foil Laminate or Welded Aluminium metallic sheath available on request
Designs up to 40kA/3 seconds possible
Datasheets available on request

			Detail			
Accessory	Reference	Description	Conductor	Size Range		
Straight Joint -	SK1431F	Un-Insulated XLPE Straight Joint with	Cu	185 sqmm - 1600 sqmm		
Uninsulated		Pre-moulded Sleave	AI	185 sqmm - 1600 sqmm		
Straight Joint	SI/(14215	Insulated XLPE	Cu	185 sqmm - 1600 sqmm		
Insulated	SK1431E	Straight Joint with Pre-Moulded Sleave	AI	185 sqmm - 1600 sqmm		
Outdoor		Outdoor Composite	Cu	185 sqmm - 1600 sqmm		
Termination	EK1431J	Termination designed for all classes of polution	AI	185 sqmm - 1600 sqmm		
SF6 Sealing	EVG 1072 - 055	SF6 Dry Type Immersed Sealing	Cu	185 sqmm - 2000 sqmm		
End		End for Single Core Extruded Cables	AI	185 sqmm - 2000 sqmm		
Single Core	CFTJX - 170	Transition Joint for Single Core Fluid	FF Cable Cu or Al	240 sqmm - 1200 sqmm		
Transition Joint		Filled Cable to Single Core XLPE Cable	XLPE Cable Cu or Al	240 sqmm - 1200sqmm		
-						
Three Core	541048	Transition Joint For Three Core Fluid	FF Cable Cu or Al	185 sqmm - 630 sqmm		
Transition Joint	241040	Filled Cable to Three Single Core XLPE Cables	XLPE Cable Cu or Al	185 sqmm - 1600 sqmm		

Datasheets available on request




Product Reference	Application	Joint Description
Sectionalised Joints		
GSS 1072 SR	For cables with copper wire metallic screen	No copper case, heat-shrinkable tubes as outer protection
GSS 1072 CR	For cables with laminated foil metallic screen	Copper case, heat-shrinkable tubes as outer protection
GSS 1072 CR	For cables with lead screen	Copper case, heat-shrinkable tubes as outer protection
GSS 1072 CA	For cables with lead screen	Copper case, resin and glass fibre box as outer protection

Continuous Joints

GSC 1072 SR	For cables with copper wire metallic screen	No copper case, heat-shrinkable tubes as outer protection
GSC 1072 SR/T	For cables with copper wire metallic screen	No copper case, heat-shrinkable tubes as outer protection, grounded device is supplied
GSC 1072 CR	For cables with laminated foil metallic screen	Copper case, heat-shrinkable tubes as outer protection
GSC 1072 CR	For cables with lead screen	Copper case, heat-shrinkable tubes as outer protection
GSC 1072 CA	For cables with lead screen	Copper case, resin and glass fibre box as outer protection

Joint Type	Joint Size	Cable	Size range taking (mr	n)
		min insulating diameter (*)	max insulating diameter(*)	max outer diameter
Sixtyspeed (GSS, GSC 1072)	1	35	47	56
	2	46.7	62.5	78
	3	60	80	98

(*) Actual diameter after cable insulating surface finishing Datasheets available on request



132kV Copper Conductor XLPE Insulated Cables

Cable Construction

Conductor	>	Stranded (\leq 1000 sqmm) or Milliken (> 1000 sqmm)
Conductor Screen	>	Extruded crosslinked semicon
Insulation	>	Crosslinked polyethylene (XLPE)
Insulation Screen	>	Extruded crosslinked semicon
Metallic Sheath	>	Seamless lead alloy with copper wires
	>	Aluminium foil laminate with copper wires
	>	Seam welded aluminium
Outer Sheath		Polyethylene (Fire Performance Alternative) Graphite outer

Outer Sheath

 Polyethylene (Fire Performance Alternative) Graphite outer coating

Fault Current					Conduc	tor Siz	e (sqn	nm)			
Fault Current	185	240	300	400	500	630	800	1000	1200	1600	2000
21.5 kA/1 sec	\checkmark	\checkmark	\checkmark	\checkmark	\checkmark	\sim	\checkmark	\checkmark	\checkmark	\checkmark	\checkmark
25 kA/1 sec	\checkmark										
31.5 kA/1 sec		\checkmark	\checkmark	\checkmark	\sim	\checkmark	\checkmark	\checkmark	\checkmark	\checkmark	\checkmark
25 kA/3 sec			\checkmark								
31.5 kA/3 sec				\sim	\checkmark						
40 kA/3 sec					\checkmark						

 $\checkmark\,$ means designs available All designs generaly in accordance with IEC60840 - other designs possible Datasheets available on request

132kV Aluminium Conductor XLPE Insulated Cables

Cable Construction

Conductor	>	Solid, Stranded or Milliken aluminium conductors
Conductor Screen	>	Extruded crosslinked semicon
Insulation	>	Crosslinked polyethylene (XLPE)
Insulation Screen	>	Extruded crosslinked semicon
Metallic Sheath	>	Seamless lead alloy with copper wires
	>	Aluminium foil laminate with copper wires
	>	Seam welded aluminium
Outer Sheath	>	Polyethylene (Fire Performance Alternative) Graphite outer coating

Fault Current	Conductor Size (sqmm)									
	240	300	400	500	630	800	1000	1200	1600	2000
21.5 kA/1 sec	\checkmark	\checkmark	\checkmark	\checkmark	\sim	\checkmark	\checkmark	\checkmark	\checkmark	\checkmark
25 kA/1 sec		\checkmark								
31.5 kA/1 sec			\checkmark							
25 kA/3 sec				\checkmark	\sim	\checkmark	\checkmark	\checkmark	\checkmark	\checkmark
31.5 kA/3 sec					\checkmark	\checkmark	\checkmark	\checkmark	\checkmark	\checkmark
40 kA/3 sec						\checkmark	\checkmark	\checkmark	\checkmark	\checkmark

 $\checkmark\,$ means designs available All designs generaly in accordance with IEC60840 - other designs possible Datasheets available on request

Accessory	Reference	Description	Conductor	Detail Size Range
Straight Joint -	SL1431K	Un-Insulated XLPE	Cu	185 sqmm - 1600 sqmm
Uninsulated	SLI4JIK	Straight Joint with Pre-moulded Sleave	Al	185 sqmm - 1600 sqmm
Straight Joint	SL1431J	Insulated XLPE	Cu	185 sqmm - 1600 sqmm
Insulated	3614313	Straight Joint with Pre-Moulded Sleave	AI	185 sqmm - 1600 sqmm
Outdoor	EL1431S	Outdoor Composite Termination designed	Cu	185 sqmm - 1600 sqmm
Termination		for all classes of pollution	Al	185 sqmm - 1600 sqmm
		SF6 Dry Type	Cu	185 sqmm - 2000 sqmm
SF6 Sealing End	EVG 1170 - 072	Immersed Sealing End for Single Core Extruded Cables	Al	185 sqmm - 2000 sqmm
Single Core	CFTJX - 170	Transition Joint for Single Core Fluid	FF Cable Cu or Al	240 sqmm - 1200 sqmm
Transition Joint		Filled Cable to Single Core XLPE Cable	XLPE Cable Cu or Al	240 sqmm - 1200sqmm
Three Core	541048	Transition Joint For Three Core Fluid	FF Cable Cu or Al	185 sqmm - 630 sqmm
Transition Joint	511040	Filled Cable to Three Single Core XLPE	XLPE Cable Cu or Al	185 sqmm - 1600 sqmm
		Cables		

Page 8



Prysmian Group

Link Boxes

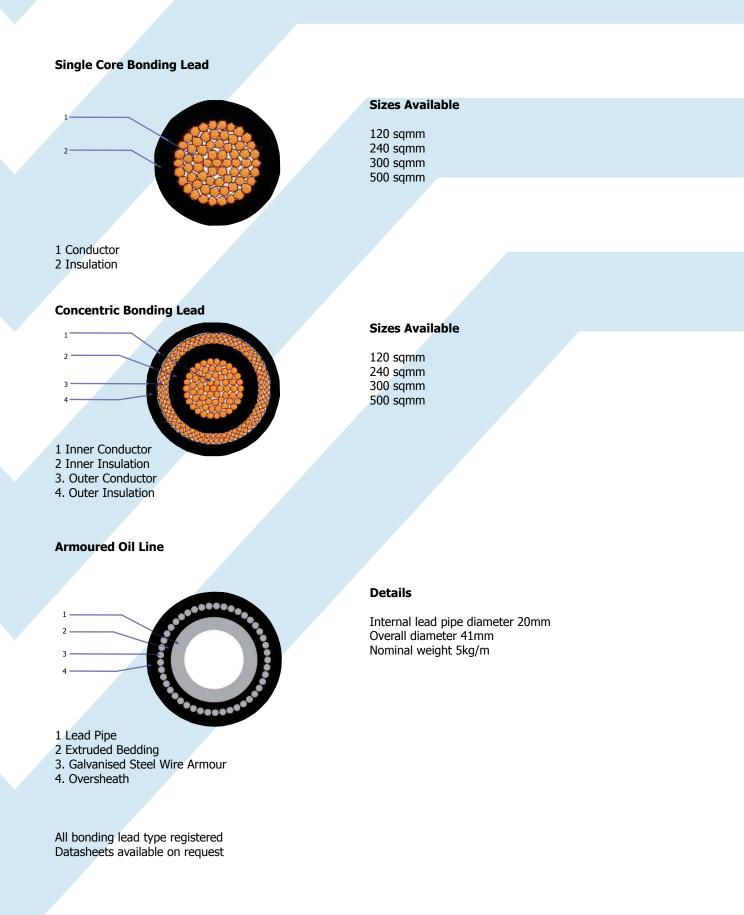
	Ref No.	Вох Туре	Bonding	Bonding Lead	
			Туре	Size mm ²	Number
LBM 1S Only	LBM 1	Gantry Mounted	Sinlge - Core	120	599801
	LBM 1S	Gantry Mounted	Sinlge - Core	120	599801
	LBM 2	Gantry Mounted	Sinlge - Core	240	599801
	LBM 3	Gantry Mounted	Sinlge - Core	300	599805
	LBM 3A	Gantry Mounted	Sinlge - Core	500	599813
	LBM 4	Buried	Sinlge - Core	120	5999108
No Link Fitted in Service	LBM 26	Buried	Sinlge - Core	240	5999108
	LBM 5	Gantry Mounted	Sinlge - Core	120	599802
	LBM 6	Gantry Mounted	Sinige - Core	240	599802
المطما	LBM 7	Gantry Mounted	Sinlge - Core	300	599806
666	LBM 7A	Gantry Mounted		500	599806
			Sinlge - Core		
	LBM 8	Buried	Sinlge - Core	120	5999100
	LBM 9	Buried	Sinlge - Core	240	5999100
	LBM 10	Buried	Sinlge - Core	300	5999100
	LBM 10A	Buried	Sinlge - Core	500	5999100
	LBM 11	Gantry Mounted	Concentric	120 / 120	599804
	LBM 12	Gantry Mounted	Concentric	240 / 240	599804
	LBM 13	Gantry Mounted	Concentric	300 / 300	599807
	LBM 13A	Gantry Mounted	Concentric	500 / 500	599807
	LBM 14	Buried	Concentric	120 / 120	5999101
	LBM 15	Buried	Concentric	240 / 240	5999101
	LBM 16	Buried	Concentric	300 / 300	5999101
	LBM 16A	Buried	Concentric	500 / 500	5999101
		Duniad	Concentrie	120 / 120	F00004
	LBM 17	Buried	Concentric	120 / 120	599994
	LBM 18	Buried	Concentric	240 / 240	599994
	LBM 19	Buried	Concentric	300 / 300	599994
	LBM 19A	Buried	Concentric	500 / 500	599994
	LBM 20	Buried	Concentric	120 / 120	599999
	LBM 21	Buried	Concentric	120 / 120	599999
		Dundand	Constation	(Special)	F00000
	LBM 20A	Buried	Concentric	240 / 240	599999
	LBM 20B	Buried	Concentric	300 / 300	599999
	LBM 20C	Buried	Concentric	500 / 500	599999
	LBM 22	Buried	Concentric	120 / 120	5999102
	LBM 23	Buried	Concentric	120 / 120	5999102
				(Special)	
	LBM 24	Gantry Mounted	Concentric	120 / 120	599803
	LBM 24A	Gantry Mounted	Concentric	240 / 240	599803
61	LBM 25	Buried	Concentric	120 / 120	5999109
	LBM 27	Buried	Concentric	240 / 240	5999109
	LBM 28	Gantry Mounted	Concentric	120 / 120	599814
[ġ]]		- -			
<u>ア</u>	LBM 29	Buried	Concentric	120 / 120	599995
				- ,	
Datasheets available on request				ivalent link nil	

Datasheets available on request

Equivalent link pillars available



Bonding and Earthing



Click + Fil

Prysmian also has the following range of continental accessories approved for UK use.

Accessory	Description	Size Range
CFJ-72	Click-Fit straight joint for 72kV	
CFJX-72	Click-Fit straight joint with sheath interuptor for 72kV	185 sqmm -
CFJ-72-T	Click-Fit size transition joint for 72 kV	1200 sqmm
CFJX-72-T	Click-Fit size transition joint with sheath interuptor for 72kV	
CE1 122	Click Eit straight joint for 1100/	
CFJ-123 CFJX-123	Click-Fit straight joint for 110kV Click-Fit staight joint with sheath interuptor for 110kV	240 sqmm -
CFJ-123	Click-Fit size transition joint for 110kV	1600 sqmm
CFJX-123-T	Click-Fit size transition joint with sheath interuptor for 110kV	1000 541111
CFJ-145	Click-Fit straight joint for 138kV	
CFJX-145	Click-Fit straight joint with sheath interuptor 138kV	240 sqmm -
CFJ-145-T	Click-Fit size transition joint for 138kV	2000 sqmm
CFJX-145-T	Click-Fit size transition joint with sheath interuptor for 138kV	
OTC-72	Outdoor composite termination for 72kV	185 sqmm -
OTC-72-X	Outdoor composite termination with extended creepage for 72kV	1200 sqmm
		· · · · · · · · · · · · · · · · · · ·
OTC-123	Outdoor composite termination for 110kV	240 sqmm -
OTC-123-X	Outdoor composite termination with extended creepage for 110kV	2000 sqmm
OTC-145	Outdoor composite termination for 138kV	240sqmm -
OTC-145-X	Outdoor composite termination with extended creepage for 138kV	2000 sqmm
CFC-72	Dry type Click-Fit GIS termination for 72kV	185 sqmm -
CFMT-72	Fluid filled GIS termination for 72kV	1200 sqmm
CEC 133	Drucking Click Fit CIC termination for 110/0/	240.comm
CFC-123 CFMT-123	Dry type Click-Fit GIS termination for 110kV Fluid filled GIS termination for 110kV	240 sqmm - 1600 sqmm
GI 111-120		1000 3411111
CFC-145	Dry type Click-Fit GIS termination for 138kV Fluid filled GIS termination for 138kV	240 sqmm - 1600 sqmm
CFMT-145		

Datasheets available on request

Service Business Unit

The Services Business Unit is a dedicated resource within Prysmian for the provision of maintenance on high voltage cable systems. Prysmian has many decades of experience in the installation, maintenance and repair of fluid filled cables and as such can provide expertise in relation to all aspects of fluid filled networks.

Services include

Pump ups of fluid filled circuits Cable fault location and repair Circuit condition assessments Engineering feasibility studies

PFT Leak Detection Services

The Services Business Unit is at the forefront of non-invasive detection of leaks from fluid filled cables. A leak is the first sign that a fluid filled cable is damaged. Left alone the cable will run dry and fail, requiring expensive cable replacement. Topping up the cables with more cable fluid will prevent the cables running dry, but now cable fluid is being pumped directly into the environment.

Prysmian PFT solutions is here to help - Your 3 step guide to repairing leaking cables

- 1. Inject the cable circuit with cable oil containing the PFT tracer
- 2. Cover the cable route (by van or foot) 'sniffing' for traces of the PFT from the leak, using a sophisticated chemical detector
- 3. Once the PFT 'hot spot' has been located, excavate down and repair the cable in the conventional manner.





Prysmian is the only operative who can provide the complete service **Inject – Detect – Repair**

Prysmian PFT Detection Van

HV Testing

The Services Business Unit is the only organisation with UK based mobile high voltage test equipment. Available at competitive rates, Prysmian has two mobile test trailers that can independently test circuits at 66kV/132kV or combined, test circuits at 275/400kV. Experienced test engineers are available to discuss test requirements, assess site conditions and help with test planning prior to visiting site with the test equipment



HV DC testing

- AC testing from 50kV to 400kV
- Partial discharge monitoring
- Sheath fault location

Prysmian HV Test Equipment

Services Business Unit – Operational 24/7/365 – for all your emergency needs Call 0845 400 - 2 -132





In response to customer demand, Prysmian has compiled a package of products suitable for the majority of 132 kV cabling requirements. These products are available "off the shelf". Ideal for emergency situations where products are required urgently, or for projects where cable demand would be below minimum manufacturing quantities.

Problem Solver

Emergency

The XLPE Xpress service is ideal if you experience any of the following emergency situations:

- Breakdown
- Supplier Letdown
- System Redesign
- Temporary Diversion

Planned

Also ideal for situations where there is only a small cable requirement or where lead time exceeds project requirements.


Products

The standard product portfolio is:

- 132 kV XLPE cable 630mm² Cu/Pb sheath 25kA/3s
- 132 kV XLPE cable 1000mm² Cu/Pb sheath 40kA/3s
- Composite Outdoor Terminations to suit above cables
- Single Core Transition Joints to suit above cables
- Three Core Transition Joints to suit above cables
- Link Boxes
- Bonding Lead

All items offered fully comply with the relevant British Standards, for the majority of requirements within the UK

Equipment is supported by the expertise of Prysmian design engineering



132 kV Transition Joint





132 kV Composite Termination



132 kV XLPE Cable

Version: 06/10



