Surge arrester POLIM-R..-1ND



Product description

Surge arrester with metal-oxide resistors without spark gaps (MO surge arrester), direct molded silicone housing, grey color, designed and tested according to EN 50526-1 and IEC 62848-1.

The metal-oxide resistors are from own production line.

Overvoltage protection of

- Traction systems fixed installations
- Rolling stock
- Secondary equipment in direct current installations

Application

- Systems with direct current (DC)
- Outdoor and indoor installations

Additional certification

- Shock and vibration tested according to IEC 61373
- · Fire and smoke behaviour tested and classified according to EN 45545-2

Technical data

Classification according to EN 50526-1 and IEC 62848-1

Nominal discharge current In (8/20 µs)	10 kA _{peak}
Class	DC-B
High current impulse I _{hc} (4/10 µs)	100 kA _{peak}
Switching current impulse I _{sw} (30/60 µs)	1000 A _{peak}
Charge transfer capability Q _t	2.5 As
Energy withstand capability W	9.5 kJ/kV _{Uc}
Short circuit rating Is	20 kA DC for 0.2 s

The thermal stability of the MO surge arrester is proved in the operating duty test according to class DC-B with two impulses of the charge transfer capability Q_t (total 5 As).

Mechanical loads

Torque	20 Nm
Short term load SSL perpendicular to axis	60 Nm
Long term load SLL perpendicular to axis	30 Nm

Service conditions

Ambient air temperature T _{amb}	-60 to +40 °C		
	(for temperatures up to 80 °C		
	consider instructions		
	of application guidelines)		
Altitude	up to 1800 m		
	(for higher altitudes contact		
	manufacturer)		



THORNE & Thorne & Derrick DERRICK INTERNATIONAL +44 (0) 191 410 4292 www.powerandcables.com



Electrical data

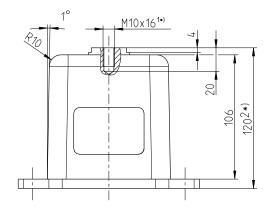
U _c (= U _r) *	Residua	al voltage U	oltage U _{res} at specified impulse current								
Continuous	Steep cu	urrent	Lightning current impulse					Switching current impulse			
operating	impulse		wave 8/20 µs					wave 30/60 µs			
voltage	wave 1/.	µs									
	5 kA	10 kA	1 kA	2 kA	5 kA	<i>I</i> _n =10 kA	20 kA	250 A	500 A	1000 A	
kV DC	kV _{peak}	kV _{peak}	kV _{peak}	kV _{peak}	kV _{peak}	kV _{peak}	kV _{peak}	kV _{peak}	kV _{peak}	kV _{peak}	
0.14	0.35	0.38	0.30	0.32	0.33	0.34	0.38	0.28	0.29	0.30	
0.29	0.72	0.77	0.61	0.64	0.68	0.70	0.77	0.58	0.60	0.61	
0.36	0.88	0.94	0.75	0.79	0.83	0.86	0.94	0.71	0.73	0.75	
0.49	1.20	1.28	1.02	1.07	1.13	1.17	1.28	0.96	0.99	1.02	
0.56	1.37	1.47	1.17	1.23	1.29	1.34	1.47	1.10	1.14	1.17	
0.85	2.08	2.22	1.77	1.86	1.95	2.03	2.22	1.67	1.72	1.77	
1.00	2.43	2.60	2.08	2.18	2.29	2.38	2.60	1.96	2.01	2.07	

* The rated voltage U_r of the arrester coincides with the continuous operating voltage U_c .

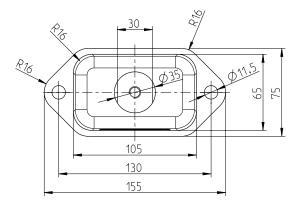
Housing

U _c	Creepage	Flashover	Height	Weight	Insulation withstand voltage of empty housing					
Continuous	distance	distance			1.2/50 μs		1 min wet			
operating					required valu	required values guaranteed		required values guaranteed		
voltage					acc. to EN		acc. to EN			
kV DC	mm	mm	mm	kg	kV _{peak}	kV _{peak}	kV DC	kV DC		
0.14	115	115	120	< 1.5	0.50	20	0.34	10		
0.29	115	115	120	< 1.5	1.03	20	0.70	10		
0.36	115	115	120	< 1.5	1.27	20	0.86	10		
0.49	115	115	120	< 1.5	1.72	20	1.17	10		
0.56	115	115	120	< 1.5	1.97	20	1.34	10		
0.85	115	115	120	< 1.5	2.99	20	2.03	10		
1.00	115	115	120	< 1.5	3.50	20	2.38	10		

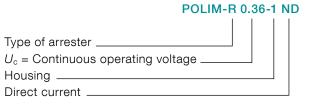
Dimensions (mm)



Dimensions according to outline drawing 1HC0015765 Outline drawings with accessories on request



Structure of type designation



For further information please contact:

ABB Switzerland Ltd **High Voltage Products**

Surge Arresters Jurastrasse 45 CH-5430 Wettingen/Switzerland Tel. +41 58 585 29 11 Fax +41 58 585 55 70 E-mail: sales.sa@ch.abb.com

www.abb.com/arrestersonline

Note

We reserve the right to make technical changes or modify the contents of this document without prior notice. With regard to purchase orders the agreed particulars shall prevail. ABB AG does not accept any responsibility whatsoever for potential errors or possible lack of information in this document. We reserve all rights in this document and in the subject matter and illustrations contained therein. Any reproduction, disclosure to third parties or utilization of its contents - in whole or in parts - is forbidden without prior written consent of ABB AG.

Copyright © 2016 ABB All rights reserved

Our products are certified according ISO 9001, 14001, 18001 and IRIS

For detailed information regarding the dimensioning of our products see the following ABB documents:

- Application guidelines Overvoltage protection Metal oxide surge arresters in medium voltage systems - Application guidelines
- Overvoltage protection Metal oxide surge arresters in railway facilities

For pdf or print version please send E-mail to: sales.sa@ch.abb.com





